# Dauphin County Probation Services



#### **Mission Statement**

"The Dauphin County Probation Services Department is dedicated to enhancing public safety by protecting the interests of the victims of crime and by monitoring offender compliance to court-ordered conditions designed to bring long-term positive changes in juvenile and adult offenders under supervision through active supervision techniques and the effective use of evidence-based, re-entry programming and treatment practices."

#### Allen Proper

By Probation Officers Jamira Williams, Adam Voneida, and Curt Stockdale (Adult Division)

Allen Proper, "Props", started his career with Dauphin County Adult Probation (APO) on April 28, 2014. Prior to that he was a Correctional Officer with Lancaster County Prison. During his time at APO, Allen was a union steward where he worked to provide a positive work environment for his peers.

Allen was admired by everyone that met him. His infectious smile lit up the room and he was well respected by all staff and the offenders that he supervised. He had multiple letters from his offenders hanging on his bulletin board thanking him for the job that he did, which are still there today. Even after arresting an offender, it was common for them to thank him for treating them so well and for doing his job to the fullest.





Allen also became an ordained minister, where he officiated two APO weddings. His jokes were memorable, and he was always considered the life of the party. Everyone that came in contact with him has a story about his generosity, his willingness to help with whatever was asked and his competence in his job. If there was a model for what the ideal Officer would look like, his name would be Allen Proper. Not just because of his stunning good looks, but because he really embodied those ideals and concepts, not only making him a great probation officer, but an amazing human being.

Allen was the guy you immediately went to when you needed help. He was always willing to lend a helping hand, inside or outside of work. He truly was a dependable rock that you could count on. He would drop anything on a moment's notice to help you. Not only was he more than willing to help, but he would also give it his full effort and stay until the job was done.

Allen was a man that you could confidently confide in. You could trust him as your friend to speak to on any topic, and to receive an honest answer in return. He was a loyal friend to everyone. He would take your concerns seriously, but always had a way to lighten the mood and make you laugh. Allen really had a way of making you laugh. Allen touched all of us through his friendship, his generosity, his kindness, and his laughter. He really was a friend to nearly everyone he met.



Sadly, his life came to an end on May 7, 2020 after succumbing to injuries received in a motorcycle accident. Even in his death, Allen continued to help others by donating his organs to 14 recipients through the Gift of Life Program. Through this act, he was able to touch the lives of even more people. Allen saved the lives of people through this sacrifice. John 15:13 says "Greater love hath no man than this, that a man lay down his life for his friends". Allen truly was a friend to all.



On May 9, 2020, members from the Dauphin County Probation Department, PA State Police, Steelton Police, Dauphin County Sheriff's Department, Harrisburg City Police, Derry Township Police, along with many family and friends, transported Allen from the Geisinger Medical Center, Danville, to the funeral home in New Cumberland. A police escort was held over the 70 mile trip with multiple police departments jumping in as we drove through their jurisdictions.

There were people stationed along the route with signs and banners and every overpass that we went under was lined with police, fire fighters and EMS personnel. Upon arriving at the funeral home, over 300 people were in attendance, lining the street. It was definitely a day that everyone will remember. On top of this memorable day, ABC 27 News contributed a news piece that evening to show just how amazing the escort really was.

Since this tragic event, our office has participated in many events to honor and remember Allen's life.

On May 11, 2020 at 4:01pm, with all radios turned on, we were able to hear the last radio transmission for 66156.

On Friday, August 7, 2020, there was a Celebration of Life at Whispering Pines Estates in Lewisberry. Over 200 people were in attendance and came together to share stories, laugh and cry. We all had a great dinner and a time of remembrance, as well as an encouraging service to honor Allen.



On August 14, 2020, to honor Allen on what would have been his 30<sup>th</sup> birthday, Probation Services held a luncheon with the help of Mission BBQ, so his family, co-workers and friends could gather and remember our beloved friend on the day he was born. There is a tree, a bench and a plaque dedicated to Allen at the Adult Probation Office where anyone can stop and have a moment in the "Allen Garden".



On April 3, 2021, a Back the Blue 5k in honor of Allen was held at City Island. Participants all wore "Back the Blue" shirts and could either choose to run the 5k or have a leisurely walk. Many participants brought their family and their dogs (which Allen would have loved) to the event. Refreshments were provided by Allen's family.

On May 7, 2021, the First Annual Gift of Life Memorial Golf Tournament was held at Armigate Golf Course in Mechanicsburg. The outpouring of this event was tremendous. There were 144 golfers and 28 hole sponsors. Monetary contributions, donations, and

auctions were tallied for a grand total of \$10,228.64 that was donated to Gift of Life. This will be an annual event moving forward. We look forward to seeing what next year brings.

Ultimately, the world would be better with more Allen Proper's in it. Let's all try to take his legacy and live it in our daily lives. Be that dependable friend. Be that trustworthy companion. Be willing to help. Be kind. Be generous. Be the life of the party!



### In loving memory of

# **Allen Proper**

Beloved son, friend, colleague, and an all-around amazing human being.











Blessed are those who act justly, who always do what is right.

Psalm 106:3-4











#### Message from the Director

By Chadwick Libby

In memory of Probation Officer Allen Proper, I am honored to present the 2020 Dauphin County Probation Services Annual Report. This report highlights some of the great work and resiliency of our staff amidst the challenges we faced, both at the local and national levels. As a result of the pandemic, this report features more data and statistics that represents the work we have done in the past year.

Twenty-Twenty was a year like no other in recent memory. The impacts of the COVID-19 pandemic were felt in every area of society. In community corrections we were challenged to find ways to balance the health and safety of our employees with the responsibility we were mandated to support community safety. The commitment by our employees to meet this challenge, and not only to survive but to thrive, was nothing short of inspiring. Many probation visits turned into wellness



checks for not only those under supervision but also their families. Resource referrals became just as much about holistic care as they were about programming and terms and conditions, and face masks, partitions, and hand sanitizer became our most important safety equipment. All of these were happening against the backdrop of ongoing legislative mandates, calls for police reform, and the unanticipated devasting financial ramifications brought on by the pandemic. As we look to the future, the impacts of 2020 will extend in far and reaching ways that we do not entirely currently understand. However, 2020 did reveal that the resiliency, teamwork, and "can do" spirit of this department is strong and is very capable of meeting any challenge.

I would be remised if I did not mention our probation providers. Our community and residential providers are to be applauded for the compassion and professionalism they have shown in changing their working methods quickly and effectively, almost overnight, in response to the pandemic. This is true for all levels of the probation system, although not without its challenges.

Not only did our probation services team have to endure the challenges of the pandemic, early in the pandemic, we mourned the death of Probation Officer Allen Proper. Officer Proper was a not only an ambitious, reliable, confident, and passionate professional, he was a humble, positive, jovial, and likeable teammate. We miss you, Allen!

Looking to the future, I remain committed to our mission of providing quality services and doing our part to contribute to community safety. What makes us prodigious is our heart for this profession and those we have the privilege of serving. Excellence, professionalism, leadership, integrity, and teamwork is "who" and "what" we are as an organization.

Your support of the Dauphin County Probation Services Department is valued and respected!

### **TABLE OF CONTENTS**



Allen Proper's Memorial Message from the Director

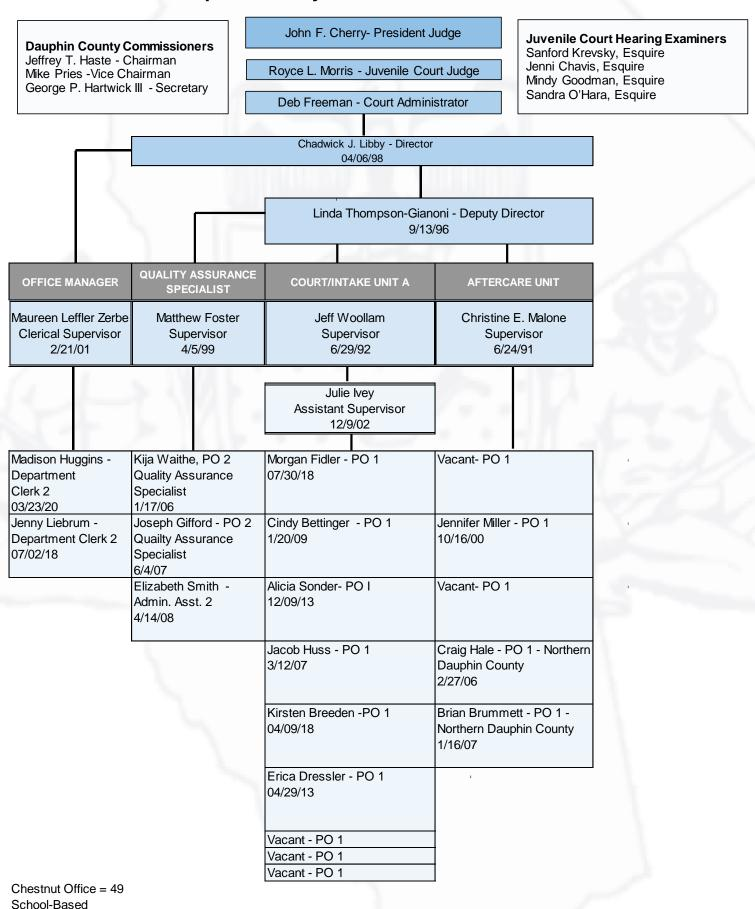
PROBATION SERVICES	6
Juvenile Division Organizational Charts	7
Adult Division Organizational Charts	10
Thank You for Your Commitment	13
Welcome New Staff	14
JUVENILE DIVISION STATISTICS	15
Community-Based Program Overview 2020	16
Dispositions 2016-2020	17
Number of Juveniles Referred by Source 2016-2020	18
Number of Crimes Referred by Source 2016-2020	21
Out-of-Home Placement Detailed Overview 2020	24
Reported Crimes 2016-2020	25
Totals Crimes Referred by Month 2016-2020	29
Total Juveniles Referred by Month 2016-2020	30
ADULT DIVISION STATISTICS	31
Intake Statistics	32
A YEAR OF GRATITUDE	36
Thank You Service Providers	37
Thank You Line Staff	38
Spotlight- Electronic Monitoring (EM) Unit	39

# Dauphin County Probation Services

Annual Report 2020

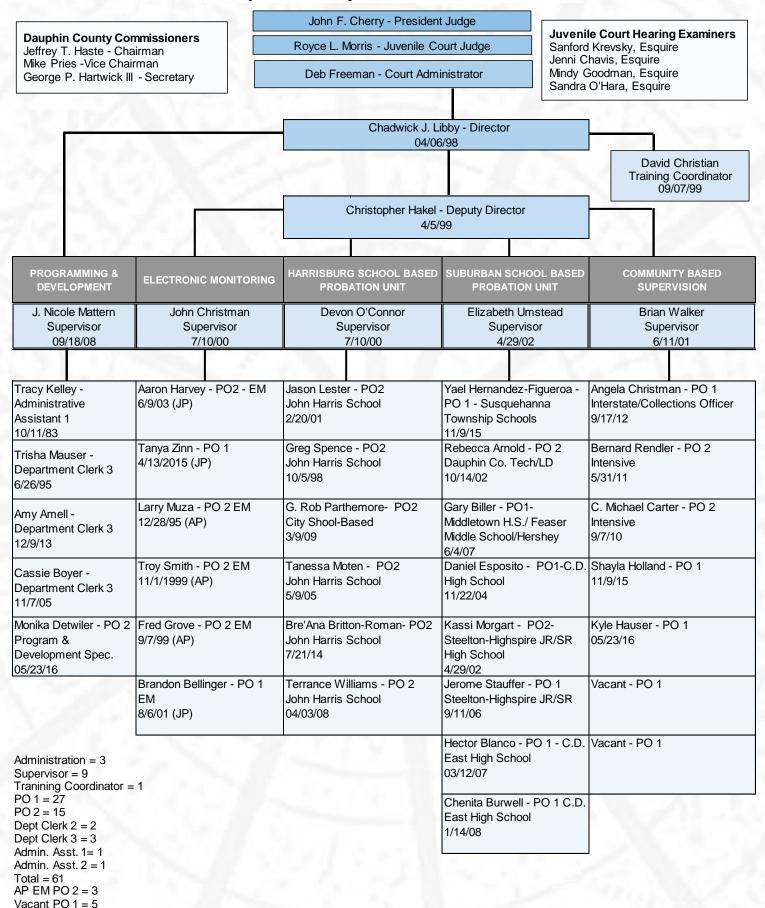
# Juvenile Division Organizational Charts

#### **Dauphin County Court of Common Pleas**



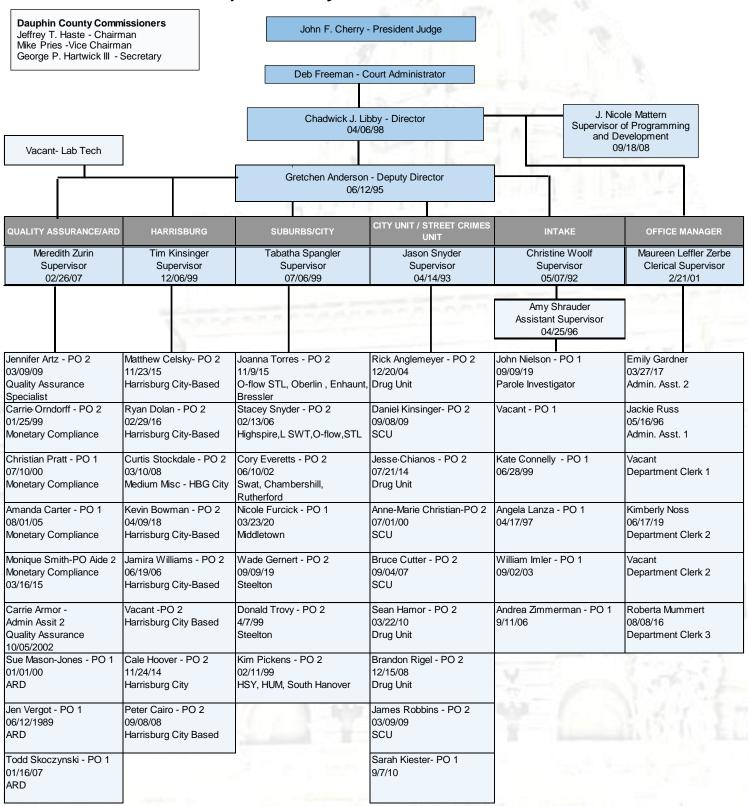
Offices = 14 Upcounty Office = 2

#### **Dauphin County Court of Common Pleas**



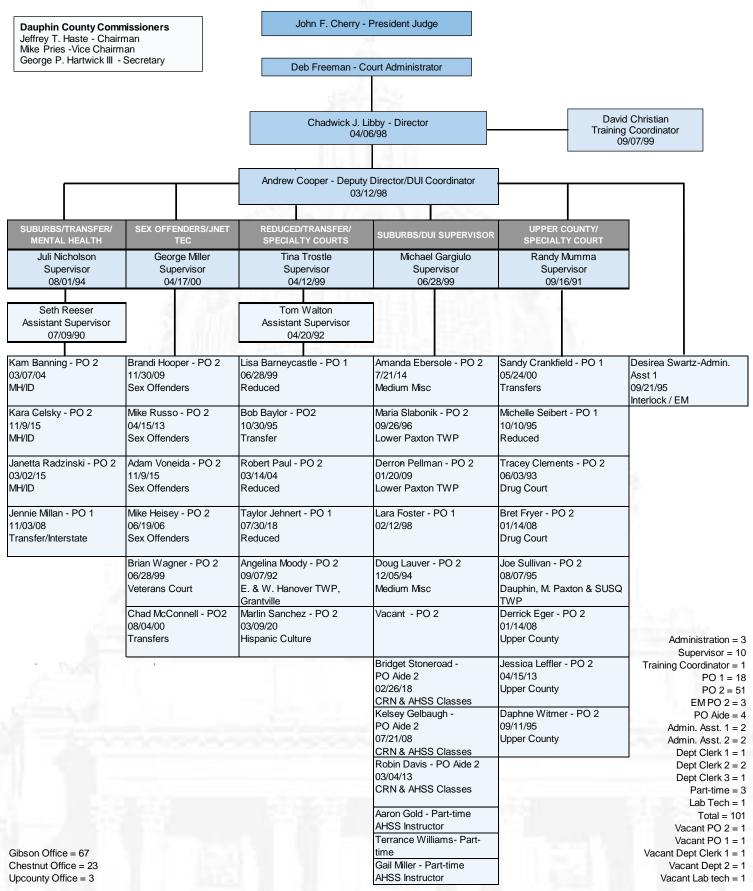
# Adult Division Organizational Chart

#### **Dauphin County Court of Common Pleas**



Gibson Office = 67 Chestnut Office = 23 Upcounty Office = 3

#### **Dauphin County Court of Common Pleas**



Total Probation Services Staff = 162

# Thank You For Your Dedicated Service!



**Gretchen Anderson** Deputy Director, Adult Division June 12, 1995



**Bob Baylor** Probation Officer 2, Adult Division October 30, 1995



Trisha Mauser Dept. Clerk 3, Juvenile Division June 26, 1995

25 YEARS



Larry Muza Probation Officer 2, Adult Division December 28, 1995



Michelle Seibert Probation Officer 1, Adult Division October 10, 1995



Joe Sullivan Probation Officer 2, Adult Division August 7, 1995



**Desirea Swartz** Assistant 1, Adult Division September 21, 1995



**Daphne Witmer** Probation Officer 2, Adult Division September 11, 1995





**Seth Reeser** Asst. Supervisor, Adult Division July 9, 1990



**Danita Davis** Probation Officer 1, Adult Division October 1, 1991

### **Welcome New Staff**

#### Nicole Furcick

Probation Officer 2
Adult Division
Middletown Caseload





**CUNY John Jay College of Criminal Justice** 



Hired on March 23, 2020



When I was in high school, I developed a passion of wanting to help individuals who are involved in the criminal justice system.



I am Croatian and I have five siblings.

#### **Marlin Sanchez**

Probation Officer 2
Adult Division
Bilingual Specialist





Lock Haven University



Hired on March 9, 2019



I would like to serve people from my community, in a more structured manner by working with Adults in a more relatable and compassionate style with goals still being accomplished.



I've been skydiving twice.  $^{\odot}$ 

# Juvenile Division Statistics

# **2020 Community-Based Program Overview**

Community	Community Program	C		nity-Ba		_			2020		
Program	Admissions	Total		Successful Discharges			Unsuccessfu Discharges	ı		Miscellaneous Discharges	
	in 2020	Discharges	#	%	Average Length of Stay	#	%	Average Length of Stay	#	%	
ANRC	66	64	44	69%	69	20	31%	56	0	N/A	
ccg	5	8	5	63%	319	1	13%	149	2	25%	
DWAP	9	11	3	30%	71	6	60%	83	2	18%	
FRP	7	0	0	N/A	N/A	0	N/A	N/A	0	N/A	
HALA	5	2	1	50%	114	1	50%	139	0	N/A	
Man-Up	18	16	12	80%	127	2	13%	127	2	13%	
NRT	10	14	7	50%	194	7	50%	75	0	N/A	
PCS MST	12	12	6	63%	126	3	37%	135	3	25%	
SHS	5	4	4	100%	119	0	N/A	N/A	0	N/A	
SPIN	1	3	3	100%	362	0	N/A	N/A	0	N/A	
VIP	24	32	17	53%	67	10	31%	25	5	16%	
YES 1	8	9	3	33%	30	0	N/A	N/A	6	67%	
YES 2	16	15	2	13%	53	2	13%	39	11	73%	
СВР	0	0	0	N/A	N/A	0	N/A	N/A	0	N/A	
Diversion	116	120	108	90%	122	12	10%	154	0	N/A	
Totals:	302	310	215	69%	136	64	21%	98	31	10%	

<u>Miscellaneous Discharges</u>: Another Service More Appropriate at this time (x4), Provider made contact but the familyunable/Unwilling to engage in services (x1), Juvenile Reached Age of 21 (x1), Discharged due to Covid-forced closure (x23), Juvenile moved to NC (x1), Probation case closed-MST continued services (x1).

# **Dispositions 2016-2020**

		2016	2017	2018	2019	2020
1.	Accepted Courtesy Supervision	3	7	4	1	3
2.	Administrative Supervision/Only Collections	0	0	0	14	7
3.	Allegation Dismissed	4	0	3	0	0
4.	Allegation Withdrawn	10	11	15	24	6
5.	Case Closed	403	385	490	123	0
6.	Case Closed - Fines Paid	58	40	66	16	0
7.	Community Service Only	0	0	1	1	0
8.	Consent Decree Probation	159	99	139	84	46
9.	Continue Previous Disposition	322	252	224	309	278
10.	Diversion	118	148	136	169	116
11.	Fines And Costs Ordered By Court	13	9	10	15	1
12.	Formal/Court Probation	289	221	303	235	150
13.	Informal Adjustment	52	39	29	24	21
14.	Institutional Placement	85	97	72	77	45
15.	Other	3	3	0	1	0
16.	Petition Dismissed	0	0	0	22	13
17.	Petition Dismissed With Prejudice	0	0	1	0	0
18.	Petition Dismissed Without Prejudice	0	0	4	1	0
19.	Petition Dismissed, Not In Need Of Treatment	0	0	0	2	1
20.	Petition Withdrawn	0	0	1	10	18
21.	Referred To Another Agency	1	0	0	2	0
22.	Release From Placement To Probation Supervision	0	0	0	52	51
23.	Release From Placement/Case Closed	0	0	0	15	17
24.	Restitution Only Ordered	0	27	24	1	1
25.	Term Court Supervision/Case Closed Prior Disposition	0	0	0	254	196
26.	Term Court Supervision/Case Closed/Summary Charge	0	0	0	21	41
27.	Term Court Supervision/Case Closed, No Further Supervision	0	0	0	35	28
28.	Term Court Supervision/Case Closed, Not Court Ordered	0	0	0	212	175
29.	Transferred To Another Juvenile Court	46	18	46	25	21
30.	Transferred To Criminal Court	11	16	13	6	3
31.	Warned And Counseled	0	2	3	16	10

Total Dispositions	1577	1374	1584	1767	1248

# **Number of Juveniles Referred by Source 2016-2020**

		2016	2017	2018	2019	2020
1.	Adams County	0	0	0	1	0
2.	Amtrak Police Department	0	1	0	0	0
3.	Attorney General's Office	1	1	1	1	0
4.	Berks County	2	2	0	1	0
5.	Blair County	1	0	0	0	0
6.	Bucks County	1	0	0	0	0
7.	Butler County	0	0	0	1	0
8.	Camp Hill Police	1	1	1	0	4
9.	Carlisle Police	0	1	2	1	0
10.	Chester County	1	1	0	0	0
11.	Centre County	1	1	0	0	0
12.	Central Berks Regional Police	1	0	0	0	0
13.	Clearfield County	0	1	1	0	0
14.	Central Dauphin Police Department	35	42	49	19	10
15.	Clinton County	0	0	0	1	0
16.	Cumberland County Probation	1	2	3	2	2
17.	Cumberland County Drug Task Force	1	1	0	0	0
18.	Dauphin County Criminal Investigations (CID)	6	11	1	4	6
19.	Dauphin County Sheriff	0	1	2	0	0
20.	Delaware County	2	2	1	1	0
21.	Derry Township Police	63	32	58	43	40
22.	District Judge Alvord	0	0	0	2	0
23.	District Judge Day (Cumberland County)	0	1	0	0	0
24.	District Judge Johnson	0	1	0	0	0
25.	District Judge Judy	3	3	3	5	0
26.	District Judge Lenker, J.	20	34	38	19	25
27.	District Judge Lenker, K.	8	21	1	10	2
28.	District Judge Lindsey	7	1	6	0	0
29.	District Judge Margerum	6	6	7	0	1
30.	District Judge Martin (Cumberland County)	0	1	0	0	0
31.	District Judge McKnight	1	3	6	1	3
32.	District Judge O'Leary	0	0	0	0	1
33.	District Judge Pelino	14	2	2	6	8
34.	District Judge Pianka	0	0	0	0	0
35.	District Judge Smith	29	25	30	20	14

### Number of Juveniles Referred by Source (continued)

36. District Judge Wenner	5	3	16	11	0
37. District Judge Witmer	5	0	2	3	0
38. District Judge P. Zozos	0	2	0	0	1
39. East Pennsboro Police	5	4	3	1	1
40. Fayette County	0	0	0	0	3
41. Forest County	0	1	0	0	1
42. Franklin County	0	0	1	2	1
43. Halifax Police	2	1	0	0	0
44. Hampden Township Police	0	4	2	5	3
45. Harrisburg Police	149	164	120	106	71
46. Highspire Police	5	6	6	2	4
47. Hummelstown Police	31	18	17	18	11
48. Interstate Compact	2	2	2	2	6
49. Lancaster County	6	4	7	8	4
50. Lancaster Police Department	0	0	1	0	1
51. Lebanon County	6	2	8	2	4
52. Lebanon Police Department	0	0	2	1	0
53. Lehigh County	1	1	0	1	0
54. Lower Allen Township Police	9	3	2	10	11
55. Lower Paxton Township Police	66	67	70	62	53
56. Lower Swatara Township Police	19	20	22	27	14
57. Luzerne County	0	1	0	0	0
58. Lycoming County	0	0	2	2	0
59. Lykens Police	1	0	0	1	1
60. Marysville Borough Police	0	1	0	0	0
61. Mechanicsburg Police Department	1	1	0	0	2
62. Middlesex Township Police	1	0	0	0	0
63. Middletown Police	7	24	11	38	17
64. Mifflin County	0	2	0	1	0
65. Millersburg Police	0	2	3	0	0
66. Montgomery County	0	0	0	0	1
67. Northampton County	0	0	2	0	0
68. Northwest Regional Police	0	0	3	1	0
69. Northern York Regional Police	1	0	5	0	0
70. North Middleton Township Police	0	1	0	0	1

# Number of Juveniles Referred by Source (continued)

71.	Northumberland County	0	1	0	1	0
-	New Cumberland Police	0	0	1	0	0
73.	Palmyra Borough Police	0	0	0	0	0
-	Pennsylvania State Police	69	62	73	64	61
	Penbrook Police	20	8	12	19	16
76.	Penn State Campus Police	0	0	3	0	0
77.	Perry County	0	0	1	0	0
78.	Perry County Drug Task Force	0	0	0	1	0
79.	Philadelphia County	1	0	0	0	0
80.	Philadelphia Police Department	0	0	0	1	0
81.	Royalton Police	1	0	2	0	0
82.	Schuylkill County	1	1	1	1	0
83.	Springettsbury Township Police	0	0	1	1	0
84.	Shiremanstown Police Department	0	0	1	1	0
85.	Silver Springs Township Police	0	4	2	1	0
86.	State Capitol Police	16	7	7	7	7
87.	Steelton Police	44	32	29	52	29
88.	Susquehanna Township Police	66	69	70	59	32
89.	Swatara Township Police	138	144	126	90	85
90.	Union County	0	0	0	0	1
91.	Upper Allen Township Police	8	8	6	5	6
92.	Wayne County	0	1	0	0	0
93.	Westmoreland County	0	3	1	0	2
94.	West Shore Regional Police	1	0	2	7	1
95.	Wiconisco Township Police	0	1	0	0	0
96.	Wycoming County Probation	1	2	0	0	0
97.	York County	2	4	8	5	3
98.	York Police Department	1	1	0	0	2

Total Juveniles Referred	896	880	865	757	572
--------------------------	-----	-----	-----	-----	-----

# **Number of Crimes Referred by Source 2016-2020**

		2016	2017	2018	2019	2020
1.	Adams County	0	0	0	1	0
2.	Allegheny County	0	0	0	0	0
3.	Amtrack Police Department	0	6	0	0	0
4.	Attorney General's Office	2	2	10	5	0
5.	Berks County Probation	2	2	0	2	0
6.	Blair County	1	0	0	0	0
7.	Bucks County	3	0	0	0	0
8.	Butler County	0	0	0	1	0
9.	Camp Hill Police	1	5	3	0	7
10.	Carlisle Police	0	1	6	2	0
11.	Central Berks Regional Police	7	0	0	0	0
12.	Central Dauphin Police Department	52	70	91	30	28
13.	Chester County	3	1	0	0	0
14.	Centre County	3	3	0	0	0
15.	Clearfield County	0	2	3	0	0
16.	Clinton County	0	0	0	1	0
17.	Cumberland County Probation	3	3	6	6	5
18.	Cumberland County Drug Task Force	5	2	0	0	0
19.	Dauphin County Criminal Investigations (CID)	11	37	3	4	23
20.	Dauphin County Juvenile Probation	92	94	119	105	74
21.	Dauphin County Sheriff	0	4	5	0	0
22.	Delaware County	2	2	9	1	0
23.	Derry Township Police	183	95	135	85	78
24.	District Judge Alvord	0	0	0	2	0
25.	District Judge Day	0	1	0	0	0
26.	District Judge Estep (Cumberland County)	0	0	0	0	0
27.	District Judge Johnson	0	1	0	0	0
28.	District Judge Judy	7	4	3	6	0
29.	District Judge Lenker, J.	22	41	46	20	33
30.	District Judge Lenker, K.	9	33	2	12	4
31.	District Judge Lindsey	7	1	7	0	0
32.	District Judge Margerum	6	9	8	0	2
33.	District Judge Martin (Cumberland County)	0	1	0	0	0
34.	District Judge McKnight	1	4	11	1	4
35.	District Judge O'Leary	0	0	0	0	1

### Number of Crimes Referred by Source (continued)

36.	District Judge Pelino	19	2	2	7	8
37.	District Judge Smith	33	25	36	20	16
38.	District Judge Wenner	5	5	19	16	0
39.	District Judge Witmer	5	0	2	3	0
40.	District Judge P. Zozos	0	4	0	0	1
41.	East Pennsboro Police	60	9	7	4	1
42.	Fayette County	0	0	0	0	13
43.	Forest County	0	2	0	0	2
44.	Franklin County	0	0	1	5	6
45.	Halifax Police	3	3	0	0	0
46.	Hampden Township Police	0	10	6	10	6
47.	Harrisburg Police	473	610	387	337	264
48.	Highspire Police	10	39	27	7	22
49.	Hummelstown Police	53	26	29	47	30
50.	Interstate Compact	2	3	7	3	7
51.	Lancaster County Probation	12	7	39	15	11
52.	Lancaster Police Department	0	0	2	0	2
53.	Lebanon County	16	5	39	3	12
54.	Lebanon Police Department	0	0	4	2	0
55.	Lehigh County	1	1	0	1	0
56.	Lower Allen Township Police	19	7	6	40	52
57.	Lower Paxton Township Police	128	135	176	211	105
58.	Lower Swatara Township Police	40	38	71	72	46
59.	Luzerne County	0	1	0	0	0
60.	Lycoming County	0	0	3	3	0
61.	Lykens Police	3	0	0	6	2
62.	Marysville Borough Police	0	3	0	0	0
63.	Mechanicsburg Police Department	3	2	0	0	8
64.	Middlesex Township Police	2	0	0	0	0
65.	Middletown Police	17	62	33	97	48
66.	Mifflin County	0	4	0	16	0
67.	Millersburg Police	0	7	10	0	0
68.	Montgomery County	0	0	0	0	1
69.	New Cumberland Police	0	0	3	0	0

### Number of Crimes Referred by Source (continued)

70.	Northampton County	0	0	3	0	0
71.	Northern York Regional Police	1	0	23	0	0
72.	Northwest Regional Police	0	0	82	2	0
73.	North Middleton Township Police	0	2	0	0	4
74.	Northumberland County	0	12	0	2	0
75.	Penbrook Police	76	33	52	77	49
76.	Penn State Campus Police	0	0	4	0	0
77.	Pennsylvania State Police	291	196	321	220	271
78.	Perry County	0	0	1	0	0
79.	Perry County Drug Task Force	0	0	0	2	0
80.	Philadelphia County	2	0	0	0	0
81.	Philadelphia Police Department	0	0	0	1	0
82.	Royalton Police	1	0	3	0	0
83.	Schuylkill County	4	1	2	2	0
84.	Springettsbury Township Police	0	0	15	5	0
85.	Shiremanstown Police Department	0	0	1	2	0
86.	Silver Springs Township Police	0	13	3	2	0
87.	State Capitol Police	53	18	26	58	21
88.	Steelton Police	136	130	74	193	103
89.	Susquehanna Township Police	170	175	195	156	122
90.	Swatara Township Police	324	319	334	216	207
91.	Union County	0	0	0	0	1
92.	Upper Allen Township Police	40	28	21	15	23
93.	Wayne County	0	2	0	0	0
94.	Westmoreland County	0	3	2	0	3
95.	West Shore Regional Police	3	0	5	20	1
96.	Wiconisco Township Police	0	1	0	0	0
97.	Wyoming County	1	2	0	0	0
98.	York County Probation	5	8	26	29	7
99.	York Police	2	12	0	0	2

Total Crimes Referred	2435	2389	2569	2211	1736
-----------------------	------	------	------	------	------

# **Out-of-Home Placement Detailed Overview 2020**

	Placement		(1		ement [		•			
Placement	Admissions	Successful Discharges			Unsuccessful Discharges			Miscellaneous Discharges		
	in 2020	Total Discharges	#	%	Average Length of Stay (Days)	#	%	Average Length of Stay (Days)	#	%
Abraxas I	4	4	3	75%	182	0	N/A	N/A	1	25%
Abraxas Academy	1	0	0	N/A	N/A	0	N/A	N/A	0	N/A
Abraxas LDP	6	2	1	50%	182	1	50%	73	0	N/A
Abraxas SO Program	0	0	0	N/A	N/A	0	N/A	N/A	0	N/A
Adelphoi Village	23	17	9	53%	432	5	29%	97	3	18%
ARC Susquehanna Trail	0	0	0	N/A	N/A	0	N/A	N/A	0	N/A
ARC Canal Road	1	3	2	67%	146	0	N/A	N/A	1	33%
Clearvision	2	2	1	50%	234	1	50%	28	0	N/A
Cove Prep	2	2	2	100%	342	0	N/A	N/A	0	N/A
Danville (NCSTU)	0	0	0	N/A	N/A	0	N/A	N/A	0	N/A
George Jr.	5	4	3	75%	265	1	25%	N/A	0	N/A
George Jr. Special Needs	1	2	2	100%	269	0	N/A	N/A	0	N/A
Glen Mills	0	0	0	N/A	N/A	0	N/A	N/A	0	N/A
Harborcreek	0	0	0	N/A	N/A	0	N/A	N/A	0	N/A
Hope's Haven	0	1	0	N/A	N/A	1	100%	97	0	N/A
Loysville	3	7	7	100%	225	0	N/A	N/A	0	N/A
Manos	3	6	4	67%	186	2	33%	45	0	N/A
Mid-Atlantic	9	19	17	89%	197	0	N/A	N/A	2	11%
Pinkey's Vineyard	0	0	0	N/A	N/A	0	N/A	N/A	0	N/A
Silver Oak Academy	1	3	3	100%	344	0	N/A	N/A	0	N/A
South Mountain STU	1	2	0	N/A	N/A	1	50%	557	1	50%
Summit Academy	0	0	0	N/A	N/A	0	N/A	N/A	0	N/A
YFC #2	0	0	0	N/A	N/A	0	N/A	N/A	0	N/A
YFC #3	1	3	3	100%	142	0	N/A	N/A	0	N/A
Totals:	63	77	57	74%	242	12	16%	150	8	10%

<u>Miscellaneous Discharges:</u> Another Service More Appropriate at this time (x4), Stepped down due to Abraxas STEP Closing (11/2020) (x1), Transfer of placement due to ARC Canal Closing (07/2020) (x1), Mid Atlantic closed (11/2020) (x1), Juvenile was there to quarantine before being placed at Loysville.

# Reported Crimes 2016-2020

		2016	2017	2018	2019	2020
1.	Access Device Fraud/Credit Cards	7	26	23	26	10
2.	Aggravated Assault	19	20	9	13	15
3.	Aggravated Assault On Police Officer	15	29	22	23	13
4.	Aggravated Assault With Weapon	3	6	1	5	3
5.	Aggravated Assault At School - Teacher/Staff	25	35	23	25	4
6.	Aggravated Harassment By Prisoner	0	3	0	0	1
7.	Aggravated Indecent Assault	6	2	3	4	11
8.	Agricultural Vandalism	1	0	0	0	0
9.	Altering Marks Of Identification	0	2	0	0	0
10.	Arson, Endangering Persons	0	0	1	1	1
11.	Arson, Endangering Property	0	2	1	2	3
12.	Arson Endangering Firefighter	0	0	1	1	0
13.	Arson Reckless Burning/Danger Prop Damage	4	0	2	0	2
14.	Assault By Prisoner	0	0	0	1	0
15.	Bad Checks	0	1	0	0	0
16.	Bomb Threats	0	0	0	8	0
17.	Burglary	49	19	47	52	30
18.	Carry False Identification Card	1	0	0	0	0
19.	Carrying Firearm (During Emergency)	2	2	2	0	7
20.	Causing Or Risking A Catastrophe	0	3	1	3	1
21.	Contempt For Violation Of Order Or Agreement	2	0	1	0	0
22.	Criminal Attempt	8	7	17	19	7
23.	Criminal Conspiracy	191	189	162	142	125
24.	Criminal Homicide	0	0	1	0	0
25.	Criminal Mischief	64	82	61	64	40
26.	Criminal Solicitation	4	0	0	1	0
27.	Criminal Trespass	38	42	31	55	61
28.	Criminal Use Of Communications Facility	10	9	8	9	2
29.	Cruelty To Animals	0	1	1	0	1
30.	Cyber Harassment Of A Child	6	3	3	2	1
31.	Dangerous Burning	4	0	2	4	2
32.	Defiant Trespass	0	0	2	3	1
33.	Discharge Of Firearms Into Occupied Structure	0	0	2	1	2
34.	Disorderly Conduct	137	125	125	108	53
35.	Disposition Received From Another County	1	0	0	0	0

### Reported Crimes 2016-2020 (continued)

36.	Make/Disseminate Child Pornography	1	0	0	1	3
37.	Driving Under The Influence	42	22	18	18	14
38.	Endangering Welfare Of Children	0	0	0	1	4
39.	Escape	9	12	11	14	16
40.	Ethnic Intimidation	1	4	0	0	0
41.	Failure To Disperse Upon Official Order	0	0	0	2	0
42.	False Alarms To Agencies Of Public Safety	2	1	1	1	1
43.	False Identification To Law Enforcement	0	0	0	0	1
44.	False Imprisonment	2	1	1	1	1
45.	False Reports To Law Enforcement Authorities	19	12	13	9	1
46.	Firearms Not To Be Carried W/O A License	20	21	24	20	26
47.	Fleeing And Eluding Police	10	11	21	12	10
48.	Flight To Avoid Prosecution	16	9	16	11	8
49.	Forgery	39	11	7	0	0
50.	Furnishing Liquor To Minors	2	0	3	1	0
51.	Harassment	92	80	76	64	68
52.	Hindering Apprehension Or Prosecution	4	2	0	2	1
53.	Identity Theft	0	2	2	3	0
54.	Incest	3	0	2	1	0
55.	Indecent Assault	44	41	33	45	43
56.	Indecent Exposure	7	8	8	11	6
57.	Institutional Vandalism	11	7	6	6	4
58.	Intimidation Of Witnesses Or Victims	3	3	1	1	0
59.	Invasion Of Privacy	1	3	10	2	1
60.	Involuntary Deviate Sexual Intercourse	17	11	18	13	14
61.	Involuntary Manslaughter	0	0	0	0	1
62.	Kidnapping	1	2	0	0	0
63.	Loitering And Prowling At Nighttime	4	5	19	29	13
64.	Non-Payment Of Fines & Costs	114	131	136	87	68
65.	Obstructing Administration Of Law	2	5	1	0	0
66.	Open Lewdness	3	2	0	1	3
67.	Possessing Instruments Of Crime	9	6	11	15	15
68.	Possession Of Child Pornography	4	0	1	5	2
69.	Possession Of Firearms By A Minor	19	36	68	31	35

### Reported Crimes 2016-2020 (continued)

70.	Possession Of Firearms By Convict	8	12	13	4	13
71.	Possession Of Firearms W/ Altered Mfg Number	0	2	6	2	5
72.	Possession Controlled Substance Per Not Reg	31	34	27	23	16
73.	Possession Of Controlled Substance (Marijuana)	131	109	118	92	116
74.	Possession Of Drug Paraphernalia	169	160	156	118	133
75.	Possession Of Weapon On School Property	23	15	24	18	8
76.	Possession W/Intent To Deliver (Marijuana)	0	1	0	2	3
77.	Possession W/Intent To Deliver (Other)	49	42	45	31	38
78.	Probation Violation	92	94	119	105	74
79.	Prohibited Offensive Weapons	7	5	2	7	1
80.	Propulsion Of Missiles Into Vehicle/Roadway	5	3	6	3	1
81.	Public Drunkenness	5	4	5	3	5
82.	Purchase/Poss/Consump Intox Beverages	11	5	9	6	15
83.	Rape	8	4	11	16	3
84.	Receiving Stolen Property	59	62	124	75	51
85.	Receiving Stolen Property (Firearm)	*	*	*	*	11
86.	Recklessly Endangering Another Person	18	10	21	35	21
87.	Resisting Arrest	11	22	22	14	13
88.	Retail Theft	52	67	52	30	26
89.	Retaliation Against A Victim Or Witness	3	0	0	0	0
90.	Riot	8	23	0	8	7
91.	Robbery	49	24	21	37	38
92.	Scatter Rubbish Upon Land/Stream	0	1	2	0	0
93.	Sexual Abuse Of Children	1	0	0	2	0
94.	Sexual Assault	5	2	1	7	1
95.	Simple Assault	171	183	154	159	97
96.	Simple Trespass	5	15	9	7	2
97.	Stalking	4	1	2	2	2
98.	Statutory Sexual Assault	1	1	1	1	2
99.	Strangulation	0	0	0	0	3

### Reported Crimes 2016-2020 (continued)

100.	Tampering With Or Fabricating Evidence	6	14	4	7	4
101.	Tampering With Fire Apparatus	0	3	0	0	0
102.	Terroristic Threats	51	41	83	61	32
103.	Theft By Deception	4	24	5	2	4
104.	Theft By Unlawful Taking	118	153	234	156	101
105.	Theft During A Disaster/Firearm	1	1	0	0	0
106.	Theft Of Services	5	0	0	0	0
107.	Threat To Use Weapon Of Mass Destruction	0	0	2	0	0
108.	Transmission Sexually Explicit Images By Minor	11	15	24	6	7
109.	Unauthorized Use Of Motor Vehicle	16	6	10	14	12
110.	Unlawful Contact With Minor - Sexual Offense	2	0	1	0	3
111.	Unlawful Restraint	0	0	1	1	0
112.	Unlawful Use Of A Computer	0	0	0	1	3
113.	Unlawful For Minor Have Firearms W/O Parents	0	0	3	1	0
114.	Unsworn Falsification To Authorities	0	2	0	1	0
115.	Use/Attempt Use Drug-Free Urine	0	0	0	0	1
116.	Use Of Tobacco In School Prohibited	0	3	4	1	4
117.	Other	17	20	26	19	1
118.	* Other Summary Traffic Offenses Since 1997	168	138	151	139	99
119.	* Other Summary Offenses Since 1997	12	12	12	16	5

Totals	2435	2389	2569	2211	1736
--------	------	------	------	------	------

<sup>\*</sup>Charge not previously categorized to separate out firearms charges until 2020

# **Total Crimes Referred by Month 2016-2020**

	2016	2017	2018	2019	2020
January	95	83	68	74	57
February	92	64	86	58	63
March	76	58	88	53	70
April	94	53	63	69	21
May	64	71	70	61	28
June	61	47	48	60	33
July	39	65	50	54	40
August	49	75	46	51	48
September	54	46	40	41	42
October	34	59	82	36	36
November	61	77	69	63	33
December	58	58	54	37	28
Violation of Probation Cases	92	94	119	105	77
<b>Total Crimes Referred</b>	869	850	883	762	576

# **Total Juveniles Referred by Month 2016-2020**

	2016	2017	2018	2019	2020
January	206	212	177	200	158
February	225	124	252	132	153
March	258	205	258	169	174
April	300	170	159	168	85
May	216	187	260	183	97
June	203	140	189	202	143
July	123	166	158	211	131
August	209	234	198	154	132
September	130	132	109	202	144
October	116	209	278	133	178
November	180	287	238	221	95
December	177	229	174	131	140
Violation of Probation Cases	92	94	119	105	74
Total Juveniles Referred	2435	2389	2569	2211	1704

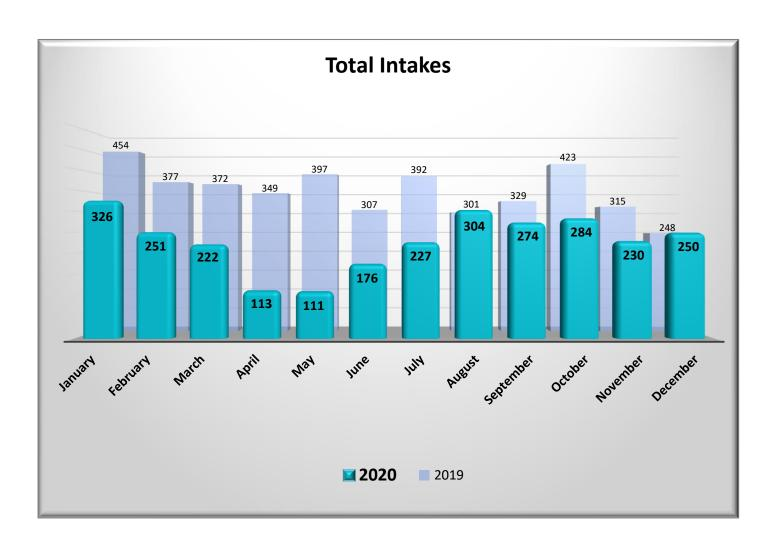
# Adult Division Statistics

#### **2020 Intake Stats Synopsis- Adult Division**

By: Jennifer Artz, Quality Assurance Specialist (Adult Division)

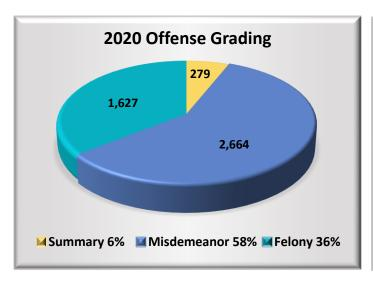
The Intake Unit within the Adult Division of Dauphin County Probation Services is made up of 7 officers. In addition to documenting the offenders' sentences, gathering personal information, and reviewing the rules of supervision, these officers also carry out the initial step in the Ohio Risk/Need Assessment (ORAS) process by completing pre-screeners on designated individuals. This is done to assist in determining what unit the offender will be assigned to and if further evaluation will need to be conducted.

The following is a synopsis of the 2,768 offenders who were processed through the Intake Unit in 2020. This is a 35% decrease from 2019, in which they completed a total of 4,264 intakes.



#### **Offense Grading**

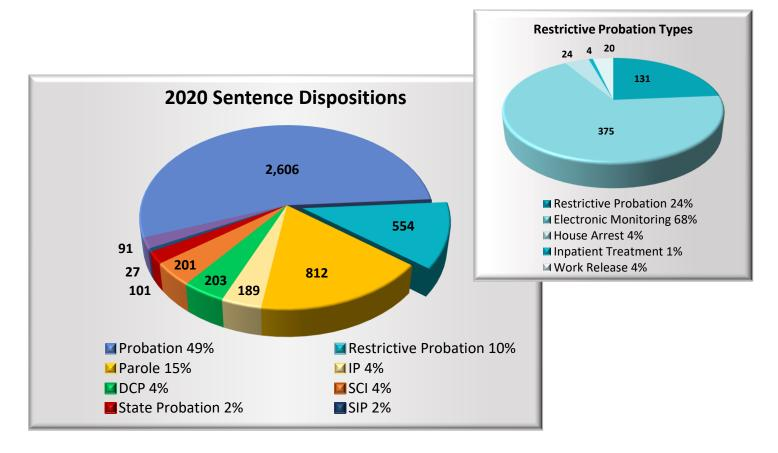
Of the 2,768 intakes, there were 4,750 offenses recorded. Summaries accounted for 279 (6%), 2664 (58%) were *Misdemeanor* offenses and 1,627 (36%) included *Felonies*.



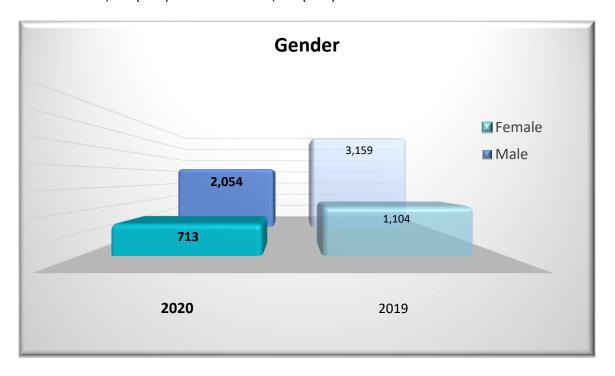


#### **Dispositions**

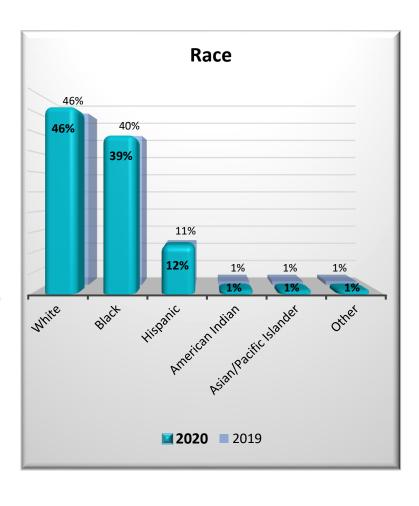
Of the 2,768 intakes in 2020, there were 4,784 sentence dispositions including probation, restrictive probation, parole, intermediate punishment (IP), Dauphin County Prison (DCP), state correctional institutions (SCI), state probation, State Intermediate Punishment (SIP) or requests for special probation/parole supervision by the state, known as a 325.



In 2020, of the 2,768 intakes completed, 2,054 (74%) were male and 713 (26%) were female, compared to 2019 when 3,159 (74%) were male and 1,104 (26%) were female.

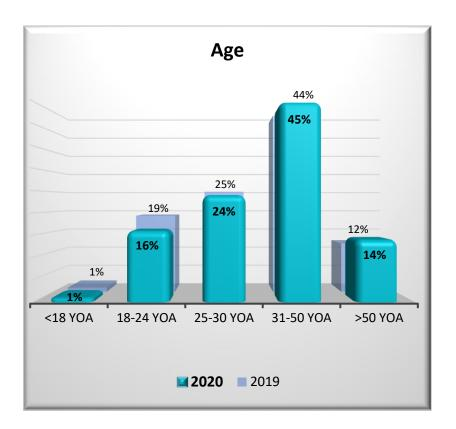


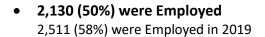
- **1,281 (46%) were White in 2020** 1,953 (46%) were White in 2019
- **1,090 (39%) were Black in 2020** 1,785 (40%) were Black in 2019
- **331 (12%) were Hispanic in 2020** 480 (11%) were Hispanic in 2019
- 27 (1%) were American Indian in 2020 3 (1%) were American Indian in 2019
- 34 (1%) were Asian/Pacific Islander in 2020 38 (1%) were Asian/Pac Islander in 2019
- 5 (1%) were Other in 2020
   4 (1%) were Other in 2019



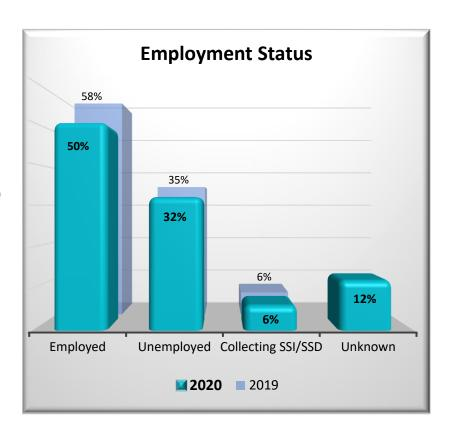
#### Of the 2,768 intakes completed:

- **3 (1%) were <18 YOA** 6 (.14%) were <18 YOA in 2019
- 442 (16%) were 18-24 YOA 830 (19%) were 18-24 YOA in 2019
- **672 (24%) were 25-30 YOA** 1,054 (25%) were 25-30 YOA in 2019
- **1,228 (45%) were 31-50 YOA** 1,879 (44%) were 31-50 YOA in 2019
- 401 (14%) were >50 YOA
   494 (12%) were >50 YOA in 2019





- **1,362 (32%) were Unemployed** 1,523 (35%) were Unemployed in 2019
- 245 (6%) were collecting SSI/SSD 258 (6%) were collecting SSI in 2019
- 530 (12%) Unknown
   No data for Unknown in 2019



# A Year of Gratitude

#### **Thank You Service Providers**

By Meredith Zurin, Supervisor (Adult Division)

Dauphin County Probation Services would like to recognize several organizations for their dedication and support in services during the COVID 19 pandemic. Throughout this year there have been many challenges in continuing to provide much needed services to individuals, while following the safety guidelines. A special THANK YOU!

























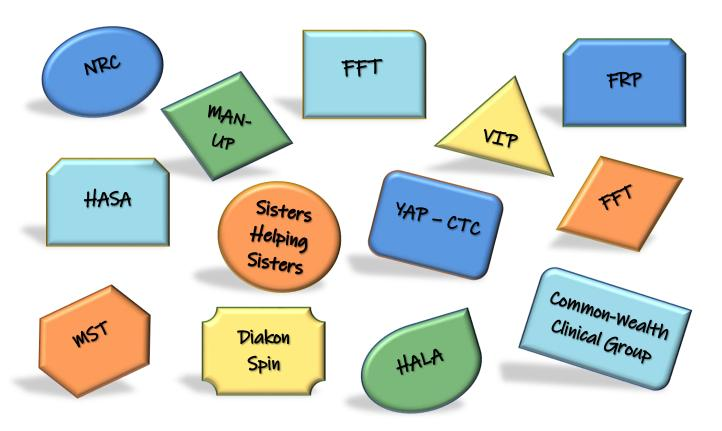


#### **Community Provider Shouts-Outs**

By: Kija Waithe, Quality Assurance Specialist (Juvenile Division)

As we welcomed 2020, none of us thought that we would be in the midst of a world-wide pandemic. We were faced with many challenges and had to make split decisions at every level of our system. Community providers provide treatment to our juveniles to rehabilitate and treat their needs while the juvenile can remain at home in their natural environment. How would we provide treatment to our juveniles while navigating through all the unknowns? We had tons of questions on how and what this could all look like.

Not surprising, all our community-based providers met the challenge and rose to the occasion. They worked tirelessly turning their in-person programs into an online virtual platform to continue working with and providing treatment to our juveniles. Programs had to rework their deliverables to continue meeting the needs of our juveniles. Providing internet access, tablets, daily meals, and treatment work packets are just a few of the creative ways that providers were able to pivot smoothly into making sure that all juveniles were afforded the same opportunities to participate in remote programming. It was not an easy process, but through the dedication to helping juveniles, services were continued being delivered to our youth during this unprecedented time.



Thank you for all the work you do to help the youth in Dauphin County. We appreciate the continued partnership and collaboration with Probation Services.

#### **Thank You Probation Services Staff**

By Deputy Directors Gretchen Anderson (Adult Division), Andy Cooper (Adult Division), Chris Hakel (Juvenile Division), and Linda Thompson-Gianoni (Juvenile Division)

The year 2020 proved to be challenging in so many ways. With the onset of the COVID-19 pandemic, the duties of and responsibilities of all staff became altered ways we never imagined. No one would have ever envisioned that probation officers could have performed their work from home as they were unable to be out in the field.

We found ourselves in unchartered waters trying to navigate mask wearing, utilizing PPE, and ensuring that office supplies and common areas were cleaned and disinfected. Many of our officers and staff were forced to quickly learn how to engage in virtual schooling for their children and find childcare options during the shutdown and after. Finding creative ways to stay connected to family members, friends, and colleagues while trying to limit contact caused new stressors and concerns for all.

Each day presented itself with ever changing Center for Disease Control and Prevention (CDC) recommendations and governmental restrictions. Through it all, one thing that remained constant throughout the pandemic was the unwavering commitment staff provided to the families of Dauphin County. Many protocols and procedures were put into place so that work could continue, phone interviews, porch visits, and court hearings via virtual platforms. Everyone adjusted to their new expectations to enable the work to continue. To that, we say, THANK YOU for the effort made to ensure your duties were accomplished and for a job well done!!

We are proud of your professionalism in a time of uncertainty, thankful for your commitment to public safety in during a global pandemic, and grateful for an amazing staff that worked together to make every day happen.



#### **Recognizing the Electronic Monitoring Unit**

By: Christopher Hakel, Deputy Director (Juvenile Division)

At the onset of the COVID 19 pandemic, many traditional duties and responsibilities of probation officers had to be altered in an effort to minimize risk and exposure to the virus. Fieldwork was suspended, contacts with offenders were made via Facetime and Windstream meetings for court hearings are just a few examples of adjustments that had to made. There was one unit, however, whose essential duties and responsibilities were not able to be altered. From the onset of the pandemic, the essential duties and responsibilities of the Electronic Monitoring (EM) Unit carried on. It is also important to note that the EM unit serves both the Adult and Juvenile Division of the Dauphin County Probation Services Department as well as Dauphin County Pretrial Services. Prior to the pandemic, on any given day there were over 400 offenders on some type of electronic monitoring (GPS or alcohol monitoring). With that said, protocols needed to be developed and put in place to allow for these duties to continue while again, minimizing risk and exposure to the virus at the same time.

Offenders who were court ordered onto EM could not have their devices installed virtually. As was before COVID, they were required to report to the Probation Services Office to have their unit installed. EM officers rotated office days daily and were responsible for installing devices on those offenders ordered onto the program. COVID questions were asked, temperatures taken, and all necessary PPE worn, however, these officers were frequently required to be in close proximity to offenders who could potentially be carrying the virus. There were also offenders who were required to report to the Probation Services Department to have data downloaded from their device, including offenders being released from prison or detention. Consequently, while the prison population was being reduced, the number of offenders being placed on EM was increasing. As COVID struck the prison, there was constant communication with prison officials regarding those being released in order to not put EM officers in harm's way of the virus. Those released from certain blocks where quarantining was taking place were instructed to report to the Probation Services Department for installation at the completion of their quarantine.

We would like to recognize and thank the Electronic Monitoring Unit of the Dauphin County Probation Services Department. Under the leadership of Supervisor John Christman (20 years of service), the EM Unit managed the virus daily and was able to discharge their duties as directed by the Court in a safe manner. This was only able to be done through constant focus and effective communication between all unit members. Unit members Larry Muza (25 years of service), Troy Smith (21 years of service), Fred Grove (21 years of service), Brandon Bellinger (19 years of service), Aaron Harvey (17 years of service), Chris Carter (10 years of service) and Tanya Zinn (6 years of service) put their trust in one another to follow established COVID protocols and look out for one another. Thank you all again for your efforts and professionalism displayed during the entire pandemic!!

